ANNEX V

Template periodic disclosure for the financial products referred to in Article 9, paragraphs 1 to 4a, of Regulation (EU) 2019/2088 and Article 5, first paragraph, of Regulation (EU) 2020/852

Product name: Rivertree Bond – Short Term Sustainable Legal entity identifier: 222100FLMU4DFXYRN792

Sustainable

investment means an investment in an economic activity that contributes to an environmental or social objective, provided that the investment does not significantly harm any environmental or social objective and that the investee companies follow good governance practices.

The EU Taxonomy is a classification system laid down in Regulation (EU) 2020/852 establishing a list of environmentally sustainable economic activities. That Regulation does not include a list of socially sustainable economic activities. Sustainable investments with an environmental objective might be aligned with the Taxonomy or not.



Sustainable investment objective

Did this financial product have a sustainable investment objective? × Yes No It made **sustainable** It promoted Environmental/Social (E/S) characteristics and investments with an while it did not have as its objective a environmental objective: 50.1% sustainable investment, it had a proportion of in economic activities that × % of sustainable investments qualify as environmentally sustainable under the EU with an environmental objective in economic Taxonomy activities that qualify as environmentally in economic activities that do sustainable under the EU Taxonomy × not qualify as environmentally with an environmental objective in sustainable under the EU economic activities that do not qualify as Taxonomy environmentally sustainable under the EU Taxonomy with a social objective It made sustainable investments It promoted E/S characteristics, but **did not** × with a social objective: 42.6% make any sustainable investments

To what extent was the sustainable investment objective of this financial product met?

The sub-fund has made investments that contribute to at least one of the following seven transition themes:

- Sustainable food and agriculture
- Mobility and sustainable infrastructure
- Renewable Resources

- Circular economy
- Population health and prosperity
- Sustainable innovation
- Social integration and emancipation

These seven transition themes are based on the challenges posed by global megatrends. These interconnected themes stem from the demographic, technological, environmental, geopolitical, social and economic trends that will shape our planet in the years to come. Within these seven themes, the sub-fund selects and invests in companies and organisations that make a concrete contribution to the transition to a sustainable society through their products and services or business practices.

The subfund met its sustainable investment objectives by investing in the seven transition themes:

- Climate change mitigation through investments that have contributed to the transition themes of Sustainable Mobility & Infrastructure, Renewable Resources and Sustainable Innovation. (7.4%)
- Adaptation to climate change through investments that have contributed to the transition themes of Sustainable Mobility & Infrastructure, Renewable Resources and Innovation for Sustainability. (0%)
- The sustainable use and protection of aquatic and marine resources through investments that have contributed to the transition theme Sustainable Food & Agriculture. (0%)
- The transition to a circular economy through investments that have contributed to the Circular Economy transition theme. (0%)
- **The prevention and control of pollution** through investments that have contributed to the transition theme Sustainable Mobility & Infrastructure (0%)
- The protection and restoration of biodiversity and ecosystems through investments that have contributed to the transition theme Sustainable Food & Agriculture. (0%)
- Compliance of investee companies with the principles of the United Nations Global Compact as a percentage of investments.
- Non-involvement of beneficiary companies in controversial weapons (anti-personnel mines, biological weapons, cluster munitions, depleted uranium, white phosphorus and nuclear weapons when it comes to the involvement of emitting companies in relation to countries that are not signatories to the Non-Proliferation Treaty (NPT)) as a percentage of investments.

A so-called "pass/fail" method is applied to investments that are considered to contribute to an environmental or social objective. This means that any investment is considered a sustainable investment when all relevant criteria have been met. The minimum contribution thresholds are as follows:

- For bonds issued by companies, a minimum threshold of 33% of income from economic activities considered to contribute to at least one objective of at least one of the transition themes described above applies.
- For bonds issued by other types of issuers (such as multinational development banks), a minimum threshold applies: 75% of the bond proceeds must contribute to at least one objective of at least one of the transition themes described above.

No benchmark has been designated to achieve the sustainable investment objectives.

How did the sustainability indicators perform?

The sub-fund used the following sustainability indicators to measure the achievement of the environmental and social objectives:

- Share of investments that contributed to one of the seven transition themes (96.2%).
- Share of investments in issues made by issuers that were on the management company's exclusion list (0%).

These sustainability indicators were measured as a percentage of investments.

They have not been subject to assurance by an external auditor or review by a third party.

The information in this section has been based on the sub-fund's investments as of December 31, 2023. At the time of creation of this document, it was not known how many measurement dates this information would have to be calculated. Depending on any future regulatory guidance, more measurement dates maybe used for calculations in the reporting of subsequent reference periods.

...and compared to previous periods?

Sustainability Indicator	2022	2023
Share of investments that contributed to one of the seven transition themes	91.8%	96.2%
Share of investments in issues made by issuers that were on the management compan's exclusion list.	0%	0%

How did the sustainable investments not cause significant harm to any sustainable investment objective?

In order for investments to qualify as sustainable investments, a number of requirements must be met, including various criteria related to the concept of material harm. As such, investments must meet specific thresholds for adverse

Sustainability indicators measure how the sustainable objectives of this financial product are attained. impacts and must operate in accordance with the OECD Guidelines for Multinational Enterprises and the United Nations Guiding Principles on Business and Human Rights.

How were the indicators for adverse impacts on sustainability factors taken into account?

For sustainable investments made, indicators concerning principal adverse impacts on sustainability factors have been taken into account to ensure that sustainable investments do not cause significant harm to any environmental and social objective. Specific thresholds have been set for the main indicators of corporate principal adverse impacts ("PAIs") (listed in Annex I, Table 1 of Delegated Regulation (EU) 2022/1288) considered relevant for assessing do not cause significant harm, and for which there is sufficient robust data or proxies. Investments shouldremain below these thresholds in order not to cause significant harm.

 Were sustainable investments aligned with the OECD Guidelines for Multinational Enterprises and the UN Guiding Principles on Business and Human Rights? Details:

Sustainable investments were in line with the OECD Guidelines for Multinational Enterprises and the United Nations Guiding Principles on Business and Human Rights.

To ensure alignment with the UN and OECD Guidelines, we use research conducted by a specialised external provider. This research provides an opinion on whether a company is in violation or at risk of violating one or more of the UN Global Compact Principles and the corresponding chapters of the OECD Guidelines and the related UN Guidelines. Where a company was in breach, this was considered to be a significant harm and such investments were therefore not considered as sustainable investments.



How did this financial product consider principal adverse impacts on sustainability factors?

The sub-fund considered the principal adverse impacts on the sustainability factors using a combination of several methods. When choosing the universe, a precautionary principle was applied to minimize the risk of negative impact of investments in sovereign and corporate bonds.

For sovereign issuers, this has been done on a country-by-country basis, exempted from EU and UN sanctions, and must have ratified or begun the process of ratifying the most

Principal adverse impacts are the most significant negative impacts of investment decisions on sustainability factors relating to environmental, social and employee matters, respect for human rights, anticorruption and antibribery matters. widely accepted and supported UN conventions, including the most important ones on human rights and the environment.

For companies, the principle has made it possible to set preconditions for those operating in sectors with an increased risk for sustainability, such as human rights violations or high levels of greenhouse gas emissions.

The precautionary principle has required the establishment of policies, programmes and performance data by which companies have demonstrated their awareness. They aimed to prevent and manage their involvement in controversies, as well as the negative consequences of their activities.

In addition, some activities were excluded using two approaches:

- For any involvement in truly unsustainable products, a zero-tolerance policy has been applied (e.g. for weapons and nuclear energy). The income generated by the production of these products leads to the exclusion of any financing or investment.
- For other products, a maximum income threshold has been established to minimize exposure (e.g., for tobacco products). A company or activity that has exceeded the threshold, has demonstrated strategic involvement and has therefore been excluded from any financing or investment.

Second, the principal adverse impacts of the sub-fund have been mitigated or reduced over time, where necessary and feasible, through structured engagement with issuers.

Although all the indicators mentioned in Table 1 of Annex I of the Regulatory Technical Standards (RTS) of the Regulation are directly or indirectly influenced by the different methods and criteria applied by Kredietrust S.A., the indicators most explicitly integrated into Kredietrust's responsible investment policy are:

- Indicator PAI 4 (companies active in the fossil fuel sector) through the exclusion of direct lines related to companies that derive more than 10% of their revenues from thermal coal mining or electricity production.
- Indicator PAI 10 (violations of the principles of the United Nations Global Compact and the OECD Guidelines for Multinational Enterprises) through the exclusion of hotlines related to companies considered to be in violation of these principles.
- Indicator PAI 14 (involvement in controversial weapons) through the exclusion of direct lines of companies involved in controversial weapons.

For more information on how the sub-fund handled negative impacts through voting and engagement, please refer to Quintet's Active Ownership Report.

Kredietrust S.A. is a subsidiary of Quintet Private Bank S.A.

What were the top investments of this financial product?

The list includes the investments constituting the		
greatest proportion		
of investments of		
the financial		
product during the		
reference period		
which is: 01 January		
2023 – 31 December		
2023		

	Largest investments	Sector	% Assets	Country
XS2532681074	Ferrovie dello Stato FS SPA 3.75% EMTN 22/14.04.27	Transportation	2,16%	Italy
XS2128498636	Signify NV 2% Sen Reg S 20/11.05.24	Capital Goods	2,15%	Netherlands
BE6265262327	Proximus SA 2.375% EMTN Sen 14/04.04.24	Telecommunication Services	2,15%	Belgium
XS1195056079	Roche Finance Europe BV 0.875% EMTN 15/25.02.25	Pharmaceuticals, Biotechnology & Life Sciences	2,13%	Netherlands
XS1849518276	Smurfit Kappa Acquisitions 2.875% Sen Reg S 18/15.01.26	Materials	2,13%	Ireland
XS1531347661	Becton Dickinson & Co 1.9% Sen 16/15.12.26	Healthcare Equipment & Services	2,04%	United states
XS0290050524	EIB 4.125% EMTN Ser 1307 07/15.04.24	Banks	1,98%	Luxembourg
XS1072516690	ProLogis LP 3% 14/02.06.26	Real Estate	1,95%	United states
XS1637334803	British Telecommunications Plc 1% EMTN 17/23.06.24	Telecommunication Services	1,94%	Britain
XS2323295563	Nidec Corp 0.046% 21/30.03.26	Capital Goods	1,93%	Japan
XS1485532896	Koninklijke KPN NV 0.625% Reg S Sen 16/09.04.25	Telecommunication Services	1,92%	Netherlands
FR0013516051	EssilorLuxottica SA 0.25% EMTN Sen 20/05.01.24	Healthcare Equipment & Services	1,85%	France
FR0013325172	Danone 1% EMTN Sen 18/26.03.25	Food, Beverage And Tobacco	1,81%	France
XS1388661735	Deutsche Post AG 1.25% EMTN Reg S Sen16/01.04.26	Transportation	1,78%	Germany
FR001400AFL5	Suez SA 1.875% EMTN Ser 1 22/24.05.27	Utilities	1,76%	France

The information in the table above is based on average data calculated from the subfund's positions at the end of each quarter of 2023. Depending on any future regulatory guidance, more measurement dates may be used for calculations in the reporting of future reference periods.



What was the proportion of sustainability-related investments?

The proportion of sustainable investments made by the sub-fund was 92.7%. The proportion of investments with an environmental objective was 50.1%. The proportion of investments with a social objective was 42.6%.

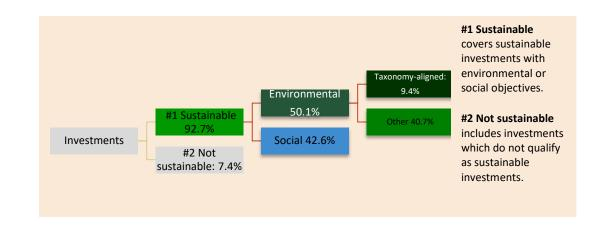
Between 2022 and 2023, the classification of the compartment was changed from Article 8 to Article 9. As a result, some asset allocation indicators mentioned in this report are not available for the year 2022, making the comparison with the other indicators potentially irrelevant.

The information in this section has been based on the sub-fund's investments as at 31 December 2023. At the time of creation of this document, it had not yet been decided whether this information was to be calculated on the basis of the assets at the end of the reference period only or at several dates of the same period. Depending on any future regulatory guidance, more measurement dates may be used for calculations in the reporting of subsequent reference periods.

What was the asset allocation?

92.7% of investments were sustainable investments of the sub-fund.

The remaining portion of investments related to derivatives or issues held for diversification and hedging purposes, as well as cash held for ancillary liquidity purposes. There are no minimum environmental or social safeguards for derivatives and liquidity, due to the nature of these instruments. When investments were made in money market instruments, these instruments were not allowed to invest as minimum collateral in issuers from countries against which the EU imposed an arms embargo on the central government.



In which economic sectors were the investments made?

Asset allocation describes the share of investments in specific assets.

Sector	Sub-sector	Assets (%)
Consumer Discretionary	Shoes	2,72%
Consumer Discretionary	Building Supplies & Accessories	2,21%
Consumer Discretionary	Clothing and accessories	3,45%
Consumer Discretionary	Retail clothings and accessories	1,65%
Consumer Staples	Hygienic products	1,64%
Consumer Staples	Food processing	3,16%
Public Issuers	Sovereings and central governments	3,70%
Finance	Banks	0,90%
Finance	Business Financial Services	14,40%
Real Estate	Real Estate Investment Trusts	5,26%
Industrials	Electrical componenets and equipment	3,10%
Industrials	Construction and engineering	1,59%
Industrials	Courtier, postal services, air and ground transport, logistics	1,85%
Industrials	Transport Infrastructure Management	2,18%
Industrials	Industrial machinery and equipment	1,04%
Industrials	Employment Services	2,13%
Industrials	Environmental services and facilities	1,84%
Industrials	Land transport and logistics	3,63%
International Institutions	International Institutions within EU members	1,26%
International Institutions	EU international Institutions	12,03%
Materials	Paper packaging	1,54%
Materials	Basic chemical products	1,78%
Materials	Specialized chemical products	3,71%
Health Care	Medical Equipment Supply & Distribution	3,15%
Utilities	Electricity	3,46%
Technology	Semiconductors manufacturing equipment & testing	0,53%
Technology	Software	1,66%
Technology	Integrated telecommunications services	8,13%
Technology	Mobile telecommunications services	2,45%

For exposures that are not investments in companies, such as cash, economic sectors are not applicable.

This exposure represents 3.8%.

The sectors and subsectors listed in the table above may include sectors and subsectors that derive revenues from the exploration, mining, extraction, production, processing, storage, refining or distribution, including transportation, storage and trade, of fossil fuels.



To what extent were sustainable investments with an environmental objective aligned with the EU Taxonomy?

The proportion of investments of the sub-fund as a whole in economic activities aligned with the EU taxonomy regulation was 9.4%. The proportion of investments for each of the environmental objectives defined in the EU taxonomy was as follows:

- (a) climate change mitigation: 7.4%
- (b) adaptation to climate change: 0%

At the time of the creation of this document, Quintet Private Bank S.A. did not have reliable data to calculate the alignment percentage of the EU taxonomy for the following environmental objectives:


(c) sustainable use and protection of water and marine resources

- (d) the transition to a circular economy
- (e) pollution prevention and control
- (f) protection and restoration of biodiversity and ecosystems

The figures disclosed, in accordance with regulatory guidelines, meant that the Fund was unable to collect reliable and complete information on the tax-matching proportion of the issuing companies. Quintet Private Bank S.A. has decided not to rely in its taxonomic alignment disclosures on equivalent information based on additional valuations and estimates. At that precise moment, a significant degree of estimation would be necessary, which would compromise the objective of producing a prudent result from such equivalent information.

The compliance of the financial product with the requirements of the EU Taxonomy has not been subject to assurance provided by an external auditor.

Did the financial product invest in fossil gas and/or nuclear energy related activities complying with the EU Taxonomy¹?



criteria for **fossil gas** include limitations on emissions and switching to fully renewable power or low-carbon fuels by the end of 2035. For nuclear energy, the criteria include comprehensive safety and waste management rules. **Enabling activities** directly enable other activities to make a substantial contribution to an environmental objective

To comply with the

EU Taxonomy, the

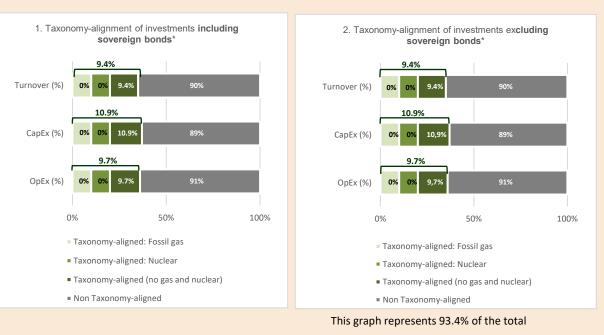
Transitional activities are economic activities for which low-carbon alternatives are not yet available and that have greenhouse gas emission levels corresponding to the best performance.

¹ Fossil gas and/or nuclear related activities will only comply with the EU Taxonomy where they contribute to limiting climate change ("climate change mitigation") and do no significant harm to any EU Taxonomy objective - see explanatory note in the left hand margin. The full criteria for fossil gas and nuclear energy economic activities that comply with the EU Taxonomy are laid down in Commission Delegated Regulation (EU) 2022/1214.

Taxonomy-aligned activities are expressed as a share of:

- turnover reflecting the share of revenue from green activities of investee companies
- capital
 expenditure
 (CapEx) showing
 the green
 investments
 made by investee
 companies, e.g.
 for a transition to
 a green economy.
- operational expenditure (OpEx) reflecting green operational activities of investee companies.

The graphs below show in green the percentage of investments that were aligned with the EU Taxonomy. As there is no appropriate methodology to determine the taxonomy-alignment of sovereign bonds^{*}, the first graph shows the Taxonomy alignment in relation to all the investments of the financial product including sovereign bonds, while the second graph shows the Taxonomy alignment only in relation to the investments of the financial product other than sovereign bonds.



* For the purpose of these graphs, 'sovereign bonds' consist of all sovereign exposures.

What was the share of investments made in transitional and enabling activities?

The share of investments in transition activities during the reference period was 0%. During the period under review, the share of investments in enabling activities amounted to 5.4%.

Figures below 0.50% have been rounded to 0%.

How did the percentage of investments aligned with the EU Taxonomy compare with previous reference periods?

2022	2023
0%	9.4%

sustainable investments with an environmental objective that **do not take into account the criteria** for environmentally sustainable economic activities under the EU Taxonomy.

are



What was the share of sustainable investments with an environmental objective that were not aligned with the EU Taxonomy?

The share of sustainable investments with an environmental objective that were not aligned with the EU taxonomy was 40.7%.

The sub-fund made sustainable investments in economic activities that were not aligned with the taxonomy as the sub-fund aimed to make sustainable investments linked to environmental objectives without specifically striving to make investments aligned with the EU taxonomy.



What was the share of socially sustainable investments?

The share of sustainable investments with a social objective was 42.6%.



What investments were included under "not sustainable", what was their purpose and were there any minimum environmental or social safeguards?

Investments included in the "Non-sustainable" category accounted for 7.4%. This portion of the investments was made with the aim of diversifying or hedging and maintaining ancillary liquidity.

There are no minimum environmental or social safeguards for derivatives and liquidity due to the nature of these instruments. Where investments have been made in money market instruments, these instruments have not been allowed to invest as minimum collateral in issuers from countries against which the EU has imposed an arms embargo at the central government.



What actions have been taken to attain the sustainable investment objective during the reference period?

The sub-fund invests in companies that must comply with good governance practices. This was assessed at the level of each company, for which the sub-fund used specialized external data and research.

The measures taken during the reporting period were as follows:

- The investments were selected and verified for their suitability with the environmental and social objectives of the sub-fund.
- In addition, commitments have taken place in areas, directly and indirectly, related to the environmental and social objectives of the financial product, such as climate change, human rights and labour rights.



Reference benchmarks are indexes to measure whether the financial product attains the sustainable objective. How did this financial product perform compared to the reference sustainable benchmark?

Not applicable.

How did the reference benchmark differ from a broad market index?
 Not applicable.

How did this financial product perform with regard to the sustainability indicators to determine the alignment of the reference benchmark with the sustainable investment objective?

Not applicable.

- How did this financial product perform compared with the reference benchmark? Not applicable.
- How did this financial product perform compared with the broad market index? Not applicable.